

Table of Contents

Agile Investing

Fund Proposition

6

Portfolio and Impact

10



What is Agile Investing?

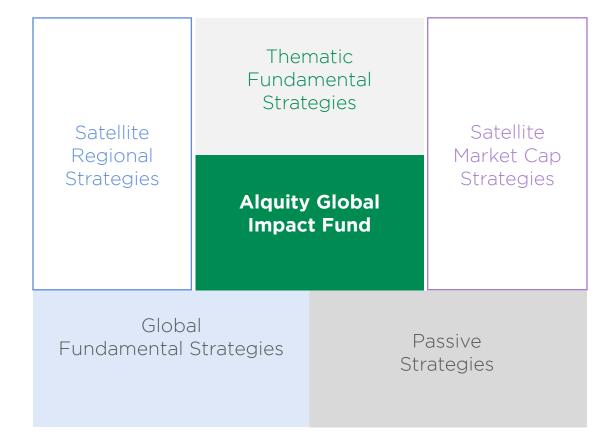
Agile investing is a flexible investment strategy that emphasizes adaptability, quick decisionmaking, and responsiveness to market changes

Aspect	Agile Investing	Traditional Fund Management			
Flexibility	Iterative learning from ESG and market data	Prescribed investment style or strategy			
Resilience	Aims for consistency and minimizing performance drawdowns	Less focused on resilience through different market conditions and uses predefined risk-management tactics as market changes			
Efficiency	Real-time assessments of performance and risk	Periodic performance reviews with less frequent adjustments to risk-reward balance			



A differentiated and complimentary Fund...

... at the heart of your Global equity allocation





Dynamic, data engineering...

MARKET DATA COVERED

Daily Historical Pricing From 2014

Dynamic Statistical Analysis

Volatilities, Correlations and Equity Factors

Risk and Return Measurement

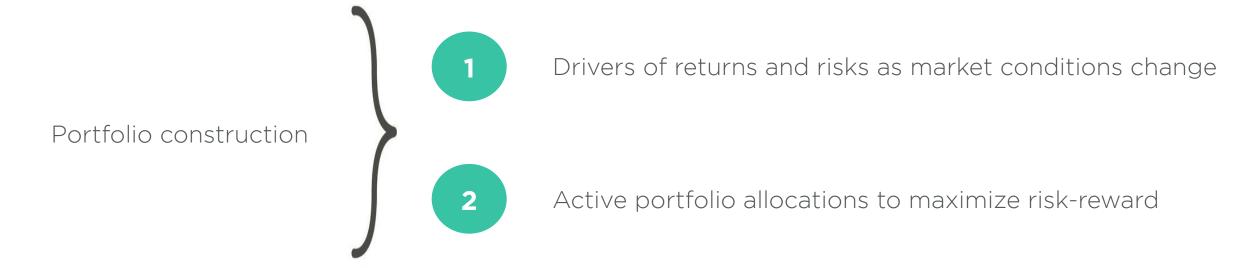


... and a solid ESG model...

ESG DASHBOARD											
CONTROVERSIES AND OUTLOOK				SDG ALIGNMENT OF REVENUES							
	ENVIRONMENTAL										
GHG Reduction Programme	Scope o		, , , , , , , , , , , , , , , , , , ,	rbon Wa ensity	ter Intensity Trend	Water Intensity	Water Y	Waste Reduction Policy	Net Zero Target	Climate Change Policy	Biodiversity Policy
	SOCIAL										
Discrimination Policy	Diversity Programmes	Fair Remuneration Policy	Equal Opportunities Policy	Gender Pa Equality Programm	Pay	Gender Pay Gap Breakout	Human Capit Developmer		Employee Turnover Rate	Training Policy	Women On Boards and Senior Management
Human Rights Policy	Human Rights Policy	Employee Fatalities	Health and Safety Management System	Health and Safety Polid		Data Privacy Programme	Cybersecurit Programme	- Medicine	Neglected Diseases R&E	Equitable Pricing and Availability	Intellectual Property Access
	GOVERNANCE										
Board and Management Quality & Integrity	Board Structure	Ownership & Shareholder Rights	Remuneration	Audit & Financial Reporting	Stakeholder Governance	Independent Directors	Bribery & Corruption Policy and Programmes	Whistleblower Programmes	Business Ethics Programme	Lobbying and Political Expenses and Policy	Animal Testing Policy and Programme



... lead to iterative learning





Rational Sustainability: Investing across the value-growth spectrum





Economic Transition Leader







Innovator

Highlights	Exposure to UN SDGs			
Owens Corning is renowned for its insulation, roofing, and fiberglass products. Its insulation solutions improve energy efficiency across residential, industrial and commercial buildings	9 11 13 ·			
OTIS provides elevators, escalators and automatic building doors, as well as solutions for maintenance and modernisation. Its products and services help reduce energy consumption				
Develops innovative medicines, with the mission of eradicating diabetes and obesity. Novo Nordisk supports drugs affordability for more than 1.7M diabetic patients in US through: reduced unbranded products, my\$99insulin and free diabetes medication programmes	3			



Agile Investing applications

Event/Scenario	Investment Strategy	Stock Opportunities (examples)				
Russian Invasion of Ukraine (February 2022)	Style: Value Sector: Consumer Staples/Healthcare	Mondelez Staples Nutrien Pizer Healthcare				
Central Bank Easing and Unwinding of Carry Trade (Q3 2024)	Sector: Global REITs Market Cap: Diversify beyond the "Magnificent 7" Region: Emerging Markets (Domestic growth focus)	Global REITS Beyond Mag 7 F FRESENIUS Emerging Markets BDO Unibank PUBLIC BANK				
Post Trump Election (Nov-Dec 2024)	Sector: High beta tech stocks Region: European Value	salesforce servicenow High Beta Tech Servicenow D'leterenGroup European Value				



Flexible approach aims to deliver consistent returns across market conditions

Economic Transition Leaders

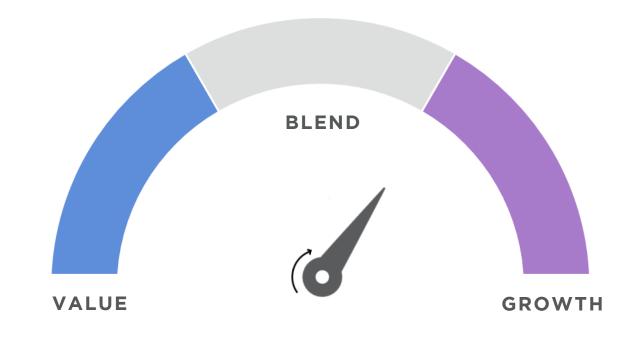
Securing long term profitability

Early Adopters

New business models and processes lower risks and costs

Innovators

Leading new markets with long-term potential





An uncompromising focus on returns

Performance Returns (%)	YTD	1Y	2Y	3Y
Alquity Global Impact Fund (net)	13.7%	20.4%	32.5%	14.5%
Peer Median	13.6%	19.9%	32.3%	10.3%
Article 9 Peer Median	10.5%	18.3%	23.8%	-0.7%

Risk Characteristics (3Y)	Sharpe Ratio	Tracking Error vs ACWI	Maximum Drawdown	
Alquity Global Impact Fund (net)	0.13	2.9%	-27.8%	
Peer Median	0.06	6.6%	-29.1%	
Article 9 Peer Median	-0.10	8.3%	-32.8%	

A higher Sharpe Ratio means better risk-adjusted returns, showcasing the Global Impact Fund's low volatility performance against its peers

Closer Tracking error to the ACWI and mitigated downside risk



Disclaimer

The information in this document (this "Presentation") is for discussion purposes only. This Presentation does not constitute an offer to sell, or a solicitation of an offer to acquire, an investment (an "Interest") in any of the funds discussed herein. This Document is not intended to be, nor should it be construed or used as, investment, tax or legal advice. This Document does not constitute any recommendation or opinion regarding the appropriateness or suitability of an Interest for any prospective investor.

This material is for distribution to Professional Clients only, as defined under the Financial Conduct Authority's ("FCA") conduct of business rules, and should not be relied upon by any other persons. Issued by Alquity Investment Management Limited, which is authorised and regulated in the United Kingdom by the FCA and operates in the United States as an "exempt reporting adviser" in reliance on the exemption in Section 203(m) of the United States Investment Advisers Act of 1940.

The Alquity Asia Fund, the Alquity Future World Fund, the Alquity Indian Subcontinent Fund and the Alquity Global Impact Fund are all sub-funds of the Alquity SICAV ("the Fund") which is a UCITS Fund and is a recognised collective investment scheme for the purposes of the Financial Services and Markets Act 2000 of the United Kingdom (the "FSMA"). This does not mean the product is suitable for all investors and as the Fund is invested in emerging market equities, investors may not get back the full amount invested.

This Presentation is qualified in its entirety by the information contained in the Fund's prospectus and other operative documents (collectively, the "Offering Documents"). Any offer or solicitation may be made only by the delivery of the Offering Documents. Before making an investment decision with respect to the Fund, prospective investors are advised to read the Offering Documents carefully, which contains important information, including a description of the Fund's risks, conflicts of interest, investment programme, fees, expenses, redemption/withdrawal limitations, standard of care and exculpation, etc. Prospective investors should also consult with their tax and financial advisors as well as legal counsel. This Presentation does not take into account the particular investment objectives, restrictions, or financial, legal or tax situation of any specific prospective investor, and an investment in the Fund may not be suitable for many prospective investors.

An investment in the Fund is speculative and involves a high degree of risk. Performance may vary substantially from year to year and even from month. Withdrawals/redemptions and transfers of Interests are restricted. Investors must be prepared to lose their entire investment, and without any ability to redeem or withdraw so as to limit losses.

References to indices herein are for informational and general comparative purposes only. There will be significant differences between such indices and the investment programme of the Funds. The Fund will not invest in all (or any material portion) of the securities, industries or strategies represented by such indices. Comparisons to indices have inherent limitations and nothing herein is intended to suggest or otherwise imply that the Fund will, or are likely to, achieve returns, volatility or other results similar to such indices. Indices are unmanaged and do not reflect the result of management fees, performance-based allocations and other fees and expenses.

All Fund performance results presented herein are unaudited and should not be regarded as final until audited financial statements are issued. Past performance is not necessarily indicative of future results. All performance results are based on the NAV of fee paying investors only and are presented net of management fees, brokerage commissions, administrative expenses, and accrued performance allocation, if any, and include the reinvestment of all dividends, interest, and capital gains. Net returns shown herein reflect those of an investor admitted at inception of the Fund, and are representative of a regular shareholder, net of applicable expenses and reflect reinvestment of dividends and interest. In the future, the Fund may offer share in the Fund with different fee and expense structures.

The Fund's investment approach is long-term, investors must expect to be committed to the Fund for an extended period of time (3-5 years) in order for it to have an optimal chance of achieving its investment objectives.

This Presentation may not be reproduced in whole or in part, and may not be delivered to any person (other than an authorised recipient's professional advisors under customary undertakings of confidentiality) without the prior written consent of the Investment Manager.

CANADIAN INVESTORS

Alquity has engaged with Stikeman Elliott LLP as their legal representation and is relying on the International Dealer Exemption in the provinces of Quebec and Ontario. With respect to statutory rights of action along with connected and related issuer information please refer to our Canadian Wrapper and Prospectus. This material is for distribution to Professional Clients only and does not constitute any recommendation or opinion regarding the appropriateness or suitability of an investment for any prospective investor.

SWISS INVESTORS

Units are only distributed in Switzerland to Qualified Investors. The prospectus, the Articles of Association, the Key Investor Information Document "KIIDs" as well as the annual and semi-annual report of the Fund is available only to Qualified Investors free of charge. Funds other than the Luxembourg domiciled Alquity SICAV mentioned in this document may not be admitted for distribution in Switzerland.

