ALQUITY ASIA FUND: FACTSHEET AS AT: NAV:	GBP M NOVEMBER 2024 84.28	.::PRI	SIA UND
MONTHLY SUMMARY	Those NAV prices displayed with duplicated ISINs, in currencies other than the base currency of USD, are reflected only on an unofficial and indicative basis. The aforementioned NAVs are for guidance only and we can give no assurances of its accuracy. The official NAV for those ISINs is in USD.		

• Asian markets weakened in November post-U.S. elections.

• Positive gains: India, China, Singapore stocks.

• Offset by losses: Philippines and Ciputra in Indonesia.

PERFORMANCE OVERVIEW

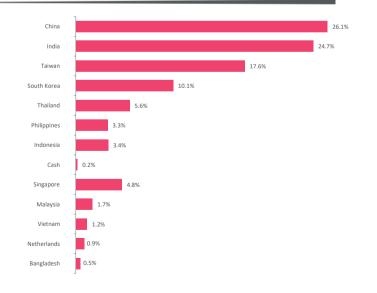
					2024
JAN	-3.3%	2.6%	-1.6%	3.6%	-5.6%
FEB	-2.3%	1.0%	-2.4%	-5.5%	6.2%
MAR	-17.6%	0.5%	-1.6%	0.7%	3.3%
APR	9.8%	1.8%	-0.4%	-6.0%	3.0%
MAY	3.9%	0.5%	-1.3%	-2.0%	0.3%
JUN	6.5%	3.5%	-1.0%	1.1%	5.6%
JUL	-1.3%	-4.7%	-3.2%	4.1%	-4.5%
AUG	2.2%	2.9%	2.6%	-4.4%	-0.9%
SEP	2.8%	-1.9%	-8.7%	-1.0%	5.8%
OCT	3.4%	0.9%	-10.2%	-3.7%	-0.3%
NOV	5.6%	0.0%	15.3%	2.2%	-1.1%
DEC	4.8%	-2.5%	0.2%	0.8%	
ANNUAL	12.2%	4.2%	-13.4%	-10.0%	11.5%

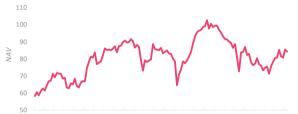
VOLATILITY* *Volatility as of 30th November 2024

1Y 13.44%

3Y* 16.18% "Mhere the share class has not been running for 3 years, the volatility figure displayed is since the inception of the share class

GEOGRAPHIC ALLOCATION





Apr 14 Feb 15 Dec 15 Oct 16 Aug 17 Jun 18 Apr 19 Feb 20 Dec 20 Oct 21 Aug 22 Jun 23 Apr 24

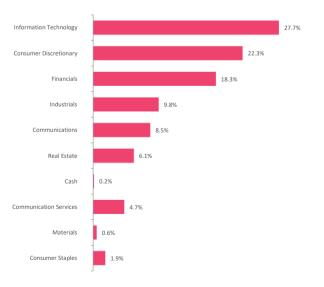
PERFORMANCE SUMMARY:		
1 Month: -1.1%	1 Year:	12.4%
3 Months: 4.4%	3 Years:	-15.3%
6 Months: 4.3%	Inception:	44.5%
Year to Date:11.5%	Annualised:	3.5%

14.0% **Average turnover of holdings (annualised) since the fund's inception

*For the purposes of reporting, the unrealised capital gains have been removed from the portfolio characteristics calculations, however remain part of the Net Asset Value calculation

SECTOR ALLOCATION

**Turnover as of 30th November 2024



MONTHLY UPDATE

Asian markets weakened in November, as investors digested the US election result.

Notable positive contributors came from India (Lemon Tree Hotel & Polycab), China (Full Truck Alliance, Sunny Optical, Tongcheng Travel), and Singapore (SEA and Karo).

However, this was partly offset by poor performances from the overweight in the Philippines and Ciputra Development in Indonesia

TOP 10 HOLDINGS

1. Tsmc	10.0%
2. Tencent Holdings	8.5%
3. Sk Hynix	3.8%
4. Lemon Tree Hotels	2.9%
5. HDFC Bank	2.9%
6. Mediatek	2.7%
7. Meituan Dianping	2.4%
8. Sea Ltd	2.2%
9. Mahindra & Mahindra	2.1%
10 Minor International	2.1%
TOTAL	39.6%

CAPITALISATION

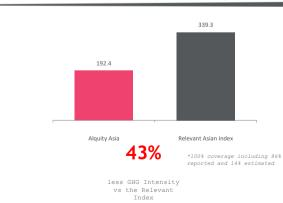


PERFORMANCE CONTRIBUTORS AND DETRACTORS

Asian markets weakened during October, given uncertainty ahead of the US elections.

The Fund benefited from strong stock selection in Korea (notably SK Hynix) as well as positive contributions from Taiwan (Technology hardware) and Singapore (Sea & Karoocoo).

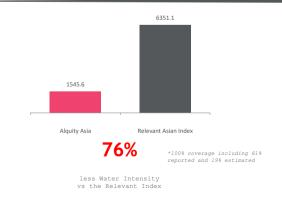
However, these gains were offset by poor returns in China, the Philippines & Thailand.



SCOPE 1 & 2 GHG INTENSITY (TONNES/\$MN)

Source: Alquity, as of 30th June 2024

WATER INTENSITY (TONNES/\$MN)



ESG: KEY PROGRESS INDICATORS

For all portfolio holdings, we track a set of Key Progress Indicators "KPIs" that represent a general set of transparency and ESG standards we want all firms to meet over time. In each case, the assessment has a financial motivation and an associated positive potential impact in line with the principles of the UN Global Compact. The chart summarises the where we stand in relation to the KPIs for all the portfolio holdings. These KPIs support our engagement activity with our holdings. Pleas contact us or refer to our Responsible Investment brochure for full Please details

Holdings meeting each KPI standard - % of companies 1



TRANSFORMING LIVES

We donate a proportion of our fees from the Alquity Asia Fund to charity partners in the region, reinforcing our belief that social progress should also lead to financial success.

D BY THE ASIA FUND: \$554,620	DONATIONS
RANSFORMED DIRECTLY: 1,954	
ISFORMED INDIRECTLY: 6,162	LI

Total Lives Transformed by Alquity



FUND FACTS

Fund :	Alquity Asia Fund
Share Class :	M Class
Inception Date :	30/04/2014
Fund AUM* :	US\$ 18.3m
Number of Holdings :	62
Fund Structure :	UCITS V SICAV
Domicile :	Luxembourg
Liquidity :	Daily
Fund Manager :	Mike Sell
Minimum Investment :	£ equivalent of \$2,000
Annual Management Fee :	1.60%
Performance Fee :	15% (with hurdle & high watermark)
ISIN :	LU1049767277
SEDOL :	BNG8W46
Bloomberg Ticker :	ALQASUM

*For the purposes of reporting, the unrealised capital gains have been removed from the portfolio characteristics calculations, however remain part of the Net Asset Value calculation

FUND OBJECTIVE

The Alquity Asia Fund is equity focused and targets attractive risk-adjusted returns over the long-term by investing in public companies across the Asian continent (ex. Japan). Our portfolio emphasises long-term themes, transparency and alignment of management. This is achieved by a fundamental process which incorporates both financial valuation and Provisionmental Social and Covernance analysis of material pape Environmental, Social and Governance analysis of material nonfinancial factors.

CONTACT US

Alguity Investment Management Limited Audrey House, 16-20 Ely Place, London, EC1N 6SN Tel: +44 (0)207 5577 850



Data correct at 30 Jun 24

Source: Alguity Transforming Lives Foundation

For more information about the Alguity Transforming Lives Foundation please visit www.alquityfoundation.org

marketing communication and is intended solely for distribution to investment professionals as defined in Article 19 of the Financial Services and Markets Act 2000 (Financial Promotion Order) 2005. If you are an individual who would like more information about Alguity's Funds, please go to www.alguity.com.

The Alquity Asia Fund, the Alquity Future World Fund, the Alquity Indian Subcontinent Fund and the Alquity Global Impact Fund are all sub-funds of the Alquity SICAV ("the Fund") which is a UCITS Fund and is a recognised collective investment scheme for the purposes of the Financial Services and Markets Act 2000 of the United Kingdom (the "FSMA"). This does not mean the product is suitable for all investors and as the Fund is invested in emerging market equities, investors may not get back the full amount

This document has been provided for information purposes only and does not constitute an offer or solicitation to purchase or sell interests in the Fund. The information contained in this document shall not under any circumstances be construed as an offering of securities in any jurisdiction where such an offer or invitation is unlawful. The Fund is currently registered for sale in a limited number of countries and the Prospectus should be referred to before promoting a share class of a sub-fund as promotion of the Fund where it is not registered may constitute a criminal offence. The current prospectus and simplified prospectus are available free of charge from Alquity Investment Management Limited, Audrey House, 16-20 Ely Place, London, ECIN 6SN or by going to www.alquity.com.

SWISS INVESTORS:

SMISS INVESIONS: The Prospectus, the Articles of Association, the KIIDs, as well as the annual and semi annual report of the Fund is only available to Qualified Investors free of charge from Alquity Investment Management Limited. Funds other than the Luxembourg domiciled Alquity SICAV mentioned in this document may not be admitted for distribution in Switzerland.

CANADIAN INVESTORS

Chandrana investors. Alquity has engaged with Stikeman Elliott LLP as their legal representation and is relying on the International Dealer Exemption in the provinces of Quebec and Ontario. With respect to statutory rights of action along with connected and related issuer information please refer to our Canadian Wrapper and Prospectus. This material is for distribution to Professional Clients only and does not constitute any recommendation or opinion regarding the appropriateness or suitability of an investment for any