ALQUITY ASIA FUND: FACTSHEET AS AT: NAV: GBP A SEPTEMBER 2024 85.82



MONTHLY SUMMARY

Those NAV prices displayed with duplicated ISINs, in currencies other than the base currency of USD, are reflected only on an unofficial and indicative basis. The aforementioned NAVs are for guidance only and we can give no assurances of its accuracy. The official NAV for those ISINs is in USD.

- Asian market indices performed strongly during September
- Chinese measures included a 50bp cut to banks' reserve ratio requirements
- Indonesia cut interest rates by 25bp to 6.0%

PERFORMANCE OVERVIEW

	2020	2021	2022	2023	2024	
JAN	2.6%	2.3%	-1.6%	3.6%	-5.6%	
FEB	-2.3%	0.8%	-2.4%	-5.5%	6.3%	
MAR	-17.6%	-O.1%	-1.6%	0.7%	3.3%	
APR	9.8%	1.8%	-0.4%	-6.0%	3.0%	
MAY	3.9%	0.4%	-1.3%	-2.0%	0.2%	
JUN	6.5%	4.1%	-1.0%	1.1%	5.6%	
JUL	-1.3%	-6.1%	-3.2%	4.1%	-4.5%	
AUG	2.2%	2.9%	2.6%	-4.4%	-0.9%	
SEP	2.8%	-1.8%	-8.7%	-1.0%	5.8%	
OCT	3.4%	0.7%	-10.1%	-3.7%		
NOV	5.6%	O.1%	15.3%	2.3%		
DEC	4.5%	-2.5%	0.2%	0.8%		
ANNUAL	11.9%	2.4%	-13.4%	-10.0%	13.1%	



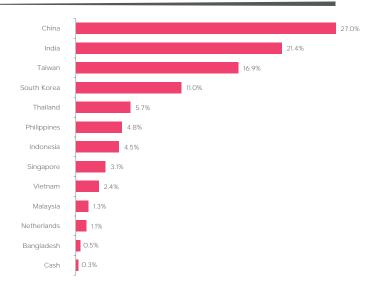
PERFORMANCE SUMMARY:						
1 Month:	5.8%	1 Year:	12.3%			
3 Months:	0.2%	3 Years:	-13.3%			
6 Months:	9.2%	Inception:	45.4%			
Year to Date:	13.1%	Annualised:	3.7%			

**Turnover as of 30th September 2024

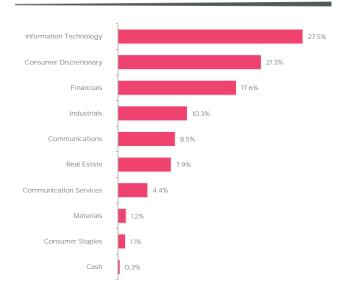
**Average turnover of holdings (annualised) since the fund's inception

*For the purposes of reporting, the unrealised capital gains have been removed from the portfolio characteristics calculations, however remain part of the Net Asset Value calculation

GEOGRAPHIC ALLOCATION



SECTOR ALLOCATION



MONTHLY UPDATE

Asian market indices performed strongly during September, helped by the tailwind from the larger than expected initial US Fed rate cut and the announcement of further Chinese stimulus.

The Chinese measures included a 50bp cut to banks' reserve ratio requirements, reductions in mortgage rates and down payment requirements for second-time homebuyers.

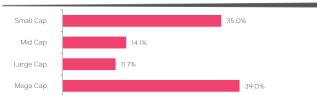
Elsewhere, Indonesia cut interest rates by 25bp to 6.0% and the Philippines cut banks' reserve ratio requirements by 250bp.

During the month, we exited Yongda Auto (post the Chinese stimulus announcement), and added Cebu Air (Philippines) and CPALL (Thailand).

TOP 10 HOLDINGS

1. TSMC	9.5%
2. Tencent Holdings	8.5%
3. SK Hynix	4.3%
4. HDFC Bank	2.9%
5. Meituan Dianping	2.7%
6. Mediatek	2.5%
7. Minor International	2.5%
8. Lemon Tree Hotels	2.5%
9. Indusind Bank	2.4%
10. Delta Electronics	2.2%
TOTAL	40.0%

CAPITALISATION



Small Cap (less than \$10bn), Mid Cap (\$10bn to \$25bn), Large Cap (\$25bn to \$50bn), Mega Cap (\$50bn and above)

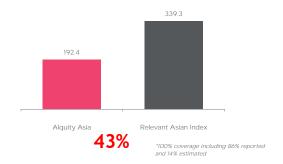
PERFORMANCE CONTRIBUTORS AND DETRACTORS

Asian markets performed strongly in September, with the index returning 8.4% in US Dollar terms.

China was the key driver of the asset class. The Fund suffered from the underweight position, but this was significantly offset by strong stock selection (notably Tongcheng Travel, Meituan Dianping and China Resources Land).

Elsewhere, stock selection was also positive in Korea (SK Hynix and our zero weighting in Samsung Electronics), Indonesia (Mitra Adiperkasa), Thailand (Homepro) and Singapore (SEA): but negative in Taiwan (Tech hardware) and Vietnam.

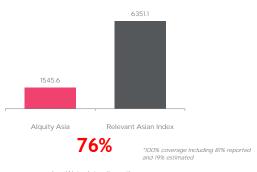
SCOPE 1 & 2 GHG INTENSITY (TONNES/\$MN)



less GHG Intensity vs the Relevant Index

Source: Alquity, as of 30th June 2024

WATER INTENSITY (TONNES/\$MN)



less Water Intensity vs the Relevant Index

ESG: KEY PROGRESS INDICATORS

For all portfolio holdings, we track a set of Key Progress Indicators "KPIs" that represent a general set of transparency and ESG standards we want all firms to meet over time. In each case, the assessment has a financial motivation and an associated positive potential impact in line with the principles of the UN Global Compact. The chart summarises the where we stand in relation to the KPIs for all the portfolio holdings. These KPIs support our engagement activity with our holdings. Please contact us or refer to our Responsible Investment brochure for full details

Holdings meeting each KPI standard - % of companies ¹



Source: Alquity, as of 31st of December 2023. *KPIs launched in 2019. ** KPIs introduced in 2020

TRANSFORMING LIVES

We donate a proportion of our fees from the Alquity Asia Fund to charity partners in the region, reinforcing our belief that social progress should also lead to financial success

DONATIONS GENERATED BY THE ASIA \$554,620 FUND: 1,954 LIVES TRANSFORMED INDIRECTLY: 6,162

Total Lives Transformed by Alquity



Total Donations generated by Alguity



Data correct at 30 Jun 24 Source: Alguity Transforming Lives Foundation

For more information about the Alquity Transforming Lives Foundation please visit www.alquityfoundation.org

This document has been issued and approved by Alquity Investment Management Limited which is authorised and regulated by the Financial Conduct Authority. This document is a marketing communication and is intended solely for distribution to investment professionals as defined in Article 19 of the Financial Services and Markets Act 2000 (Financial Promotion Order) 2005. If you are an individual who would like more information about Alquity's Funds, please go to www.alquity.com.

The Alquity Asia Fund, the Alquity Future World Fund, the Alquity Indian Subcontinent Fund and the Alquity Global Impact Fund are all sub-funds of the Alquity SICAV ("the Fund") which is a UCITS Fund and is a recognised collective investment scheme for the purposes of the Financial Services and Markets Act 2000 of the United Kingdom (the "FSMA"). This does not mean the product is suitable for all investors and as the Fund is invested in emerging market equities, investors may not get back the full amount invested.

This document has been provided for information purposes only and does not constitute an offer or solicitation to purchase or sell interests in the Fund. The information contained in this document shall not under any circumstances be construed as an offering of securities in any jurisdiction where such an offer or invitation is unlawful. The Fund is currently registered for sale in a limited number of countries and the Prospectus should be referred to before promoting a share class of a sub-fund as promotion of the Fund where it is not registered may constitute a criminal offence. The current prospectus and simplified prospectus are available free of charge from Alquity Investment Management Limited, Audrey House, 16-20 Ely Place, London, ECIN 6SN or by going to www.alquity.com.

The Prospectus, the Articles of Association, the KIIDs, as well as the annual and semi annual report of the Fund is only available to Qualified Investors free of charge from Alquity Investment Management Limited. Funds other than the Luxembourg domiciled Alquity SICAV mentioned in this document may not be admitted for distribution in Switzerland.

Adquity has engaged with Stikeman Elliott LLP as their legal representation and is relying on the International Dealer Exemption in the provinces of Quebec and Ontario. With respect to statutory rights of action along with connected and related issuer information please refer to our Canadian Wrapper and Prospectus. This material is for distribution to Professional Clients only and does not constitute any recommendation or opinion regarding the appropriateness or suitability of an investment for any prospective investor.

FUND FACTS

Alguity Asia Fund

Share Class A Class Inception Date : 30/04/2014 Fund AUM: US\$ 21.8m

Number of Holdings :

UCITS V SICAV Fund Structure: Domicile Luxembourg Liquidity: Daily Fund Manager : Mike Sell

£ equivalent of \$2.000

Annual Management Fee : 1.60%

Performance Fee : 15% (with hurdle & high watermark)

ISIN LU1049766626 SEDOL : BSOXHM9 Bloomberg Ticker: ALQASUA

FUND OBJECTIVE

The Alquity Asia Fund is equity focused and targets attractive risk-adjusted returns over the long-term by investing in public companies across the Asian continent (ex. Japan). Our portfolio emphasises long-term themes, transparency and alignment of management. This is achieved by a fundamental process which incorporates both financial valuation and Environmental, Social and Governance analysis of material non-financial factors

CONTACT US

Alquity Investment Management Limited Audrey House, 16-20 Ely Place, London, EC1N 6SN Tel: +44 (0)207 5577 850

Find us online

alquity.com







