ALQUITY ASIA FUND: FACTSHEET AS AT: NAV: EUR M FEBRUARY 2024 87.57







### **MONTHLY SUMMARY**

Those NAV prices displayed with duplicated ISINs, in currencies other than the base currency of USD, are reflected only on an unofficial and indicative basis. The aforementioned NAVs are for guidance only and we can give no assurances of its accuracy. The official NAV for those ISINs is in USD.

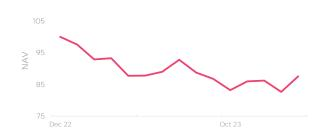
- Asian markets rose during February, as global risk sentiment remained positive.
- Q4 Indian GDP growth of 8.4% yoy surpassed expectations
- China's central bank reduced the 5yr benchmark mortgage rate from 4.20% to 3.95%

### PERFORMANCE OVERVIEW

	2020	2021	2022	2023	2024
JAN				-2.4%	-4.1%
FEB				-4.8%	5.9%
MAR				0.4%	
APR				-5.9%	
MAY				O.1%	
JUN				1.4%	
JUL				4.2%	
AUG				-4.3%	
SEP				-2.2%	
ОСТ				-4.1%	
NOV				3.3%	
DEC				0.3%	
ANNUAL				-13.8%	1.6%



"Where the share class has not beer running for 3 years, the volatility figure displayed is since the inception of the share class



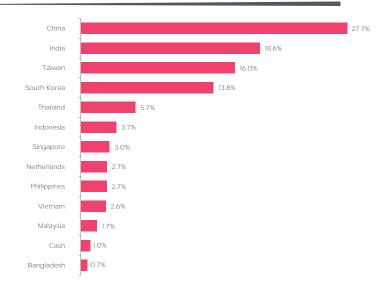
PERFORMANCE SUMMARY:					
1 Month:	5.9%	1 Year:	-5.7%		
3 Months:	1.8%	3 Years:	N/A		
6 Months:	-1.3%	Inception:	-12.4%		
Year to Date:	1.6%	Annualised:	-11.5%		

TURNOVER**	14.7%	**Average turn the fund's ince
**Turnover as of 29th February 2024		

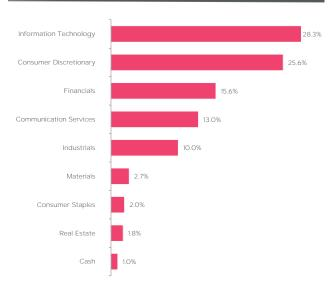
\*\*Average turnover of holdings (annualised) since the fund's inception

\*For the purposes of reporting, the unrealised capital gains have been removed from the portfolio characteristics calculations, however remain part of the Net Asset Value calculation

### **GEOGRAPHIC ALLOCATION**



### SECTOR ALLOCATION



### MONTHLY UPDATE

Asian markets rose during February, as global risk sentiment remained positive.

Q4 Indian GDP growth of 8.4% yoy surpassed expectations. The strength in the economy was confirmed by our recent trip, where we met with 52 corporates in 4 cities.

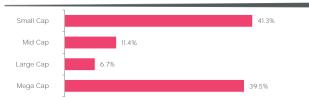
China's central bank reduced the 5yr benchmark mortgage rate from 4.20% to 3.95%, in a further effort to support the economy.

Indonesian G4 GDP grew 5.0% yoy. The consumer confidence index rose further in January from 123.8 to 125.0.

### **TOP 10 HOLDINGS**

1. TSMC	9.7%
2. Tencent Holdings	7.7%
3. SK Hynix	5.7%
4. Lemon Tree Hotels	3.1%
5. AIA Group	2.9%
6. Minor International	2.8%
7. ICICI Bank	2.7%
8. ASML Holding	2.7%
9. FPT Digital Retail	2.6%
10. HDFC Bank	2.5%
TOTAL	42.4%

### **CAPITALISATION**



Small Cap (less than \$10bn), Mid Cap (\$10bn to \$25bn), Large Cap (\$25bn to \$50bn), Mega Cap (\$50bn and above)

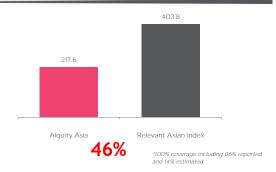
### PERFORMANCE CONTRIBUTORS AND DETRACTORS

In February, the Alquity Asia Y class rose 5.64% in US Dollar terms (net) vs the 5.60% rise in the relevant Asian index.

The Fund benefited from strong stock selection in Singapore (SEA - e-commerce) and Taiwan (Mediatek, TSMC - technology). Additionally, the out of index position in Vietnam (FPT Digital Retail) was a meaningfully positive contributor.

However, this was partly offset by poor Indian & Chinese stock selection.

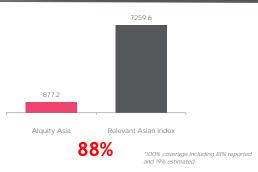
# SCOPE 1 & 2 GHG INTENSITY (TONNES/\$MN)



less GHG Intensity vs the Relevant Index

Source: Alquity, as of 31st December 2023

# WATER INTENSITY (TONNES/\$MN)

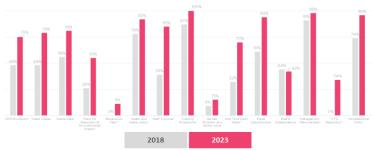


less Water Intensity vs the Relevant Index

#### **ESG: KEY PROGRESS INDICATORS**

For all portfolio holdings, we track a set of Key Progress Indicators "KPIs" that represent a general set of transparency and ESG standards we want all firms to meet over time. In each case, the assessment has a financial motivation and an associated positive potential impact in line with the principles of the UN Global Compact. The chart summarises the where we stand in relation to the KPIs for all the portfolio holdings. These KPIs support our engagement activity with our holdings. Please contact us or refer to our Responsible Investment brochure for full details.

### Holdings meeting each KPI standard - % of companies <sup>1</sup>



Source: Alguity, as of 31st of December 2023. \*KPIs launched in 2019. \*\* KPIs introduced in 2020

#### TRANSFORMING LIVES

We donate a proportion of our fees from the Alquity Asia Fund to charity partners in the region, reinforcing our belief that social progress should also lead to financial success.

DONATIONS GENERATED BY THE ASIA FUND: \$528,802

LIVES TRANSFORMED DIRECTLY: 1,954

LIVES TRANSFORMED INDIRECTLY: 6,162

# Total Lives Transformed by Alquity



### Total Donations generated by Alquity



Source: Alquity Transforming Lives Foundation

For more information about the Alquity Transforming Lives Foundation please visit www.alquityfoundation.org

#### **FUND FACTS**

Fund : Alquity Asia Fund

 Share Class :
 M Class

 Inception Date :
 27/01/2023

 Fund AUM :
 US\$ 23.3m

 Number of Holdings :
 54

Fund Structure : UCITS V SICAV

Domicile : Luxembourg

Liquidity : Daily

Fund Manager : Mike Sell

finimum Investment: € equivalent of \$2,000

Annual Management Fee: 1.60%

Performance Fee: 15% (with hurdle & high watermark)

 ISIN:
 LU1617838468

 SEDOL:
 BNG8W68

 Bloomberg Ticker:
 ALQASME

#### **FUND OBJECTIVE**

The Alquity Asia Fund is equity focused and targets attractive risk-adjusted returns over the long-term by investing in public companies across the Asian continent (ex. Japan). Our portfolio emphasises long-term themes, transparency and alignment of management. This is achieved by a fundamental process which incorporates both financial valuation and Environmental, Social and Governance analysis of material non-financial factors.

# CONTACT US

Alquity Investment Management Limited 9 Kingsway, London, WC2B 6XF, UK Tel: +44 (0)207 5577 850

Find us online:

alquity.com









This document has been issued and approved by Alquity Investment Management Limited which is authorised and regulated by the Financial Conduct Authority. This document is a marketing communication and is intended solely for distribution to investment professionals as defined in Article 19 of the Financial Services and Markets Act 2000 (Financial Promotion Order) 2005. If you are an individual who would like more information about Alquity's Funds, places on to www.alquity.com

The Alquity Africa Fund, the Alquity Asia Fund, the Alquity Future World Fund, the Alquity Indian Subcontinent Fund and the Alquity Global Impact Fund are all sub-funds of the Alquity SICAV ("the Fund") which is a UCITS Fund and is a recognised collective investment scheme for the purposes of the Financial Services and Markets Act 2000 of the United Kingdom (the "FSMA"). This does not mean the product is suitable for all investors and as the Fund is invested in emerging market equities, investors may not get back the full amount invested.

This document has been provided for information purposes only and does not constitute an offer or solicitation to purchase or sell interests in the Fund. The information contained in this document shall not under any circumstances be construed as an offering of securities in any jurisdiction where such an offer or invitation is unlawful. The Fund is currently registered for sale in a limited number of countries and the Prospectus should be referred to before promoting a share class of a sub-fund as promotion of the Fund where it is not registered may constitute a criminal offence. The current prospectus and simplified prospectus are available free of charge from Alquity Investment Management Limited, 9 Kingsway, London, WC2B 6XF or by going to www.alquity.com.

#### SWISS INVESTORS

The Prospectus, the Articles of Association, the KIIDs, as well as the annual and semi annual report of the Fund is only available to Qualified Investors free of charge from Alquity Investment Management Limited. Funds other than the Luxembourg domiciled Alquity SICAV mentioned in this document may not be admitted for distribution in Switzerland.

This document is issued and distributed by Alquity Spouting Rock JV, LLC in Canada Only.

Past performance is not necessarily indicative of future performance. There can be no assurance that any investment will achieve its objectives or avoid substantial losses